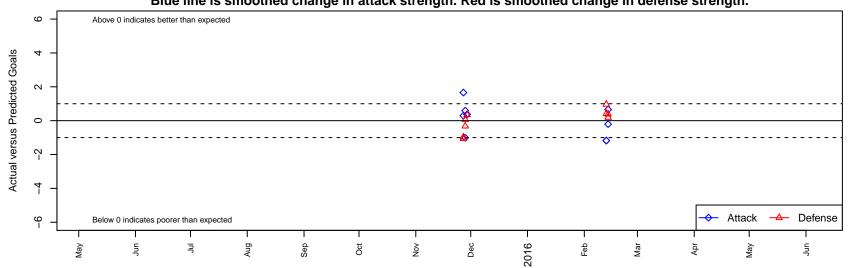
## **Barcelona NV Academy B99**

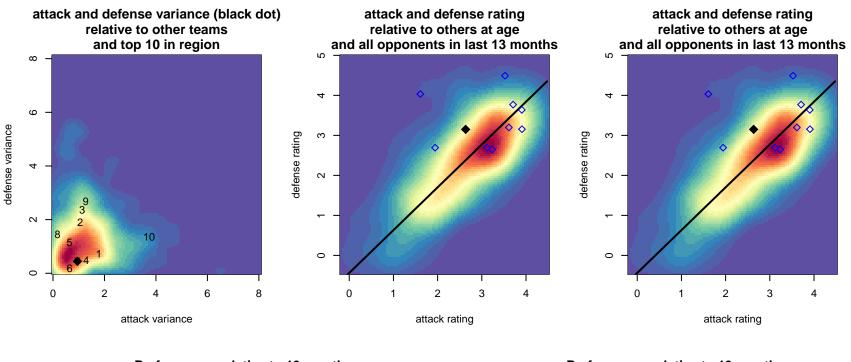
, NV B99 total strength=1634 attack=13.93 defense=23.32 alt names used: BARCELONA NV USA 00 ACADEMY (NV) BARCELONA NV ACADEMY Venues played: 2015 LV Thanksgiving Classic LVTC U16 Gold 2015 Vegas Mayors Showcase adidas-east

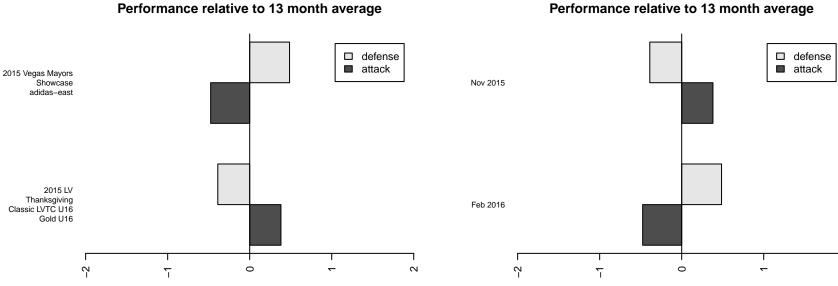
Barcelona NV Academy B99

Dots are actual minus expected GF (blue circles) and GA (red triangles).

Blue line is smoothed change in attack strength. Red is smoothed change in defense strength.

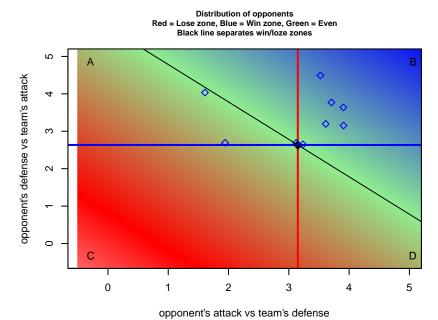






average number of goals per game relative to expected

average number of goals per game relative to expected



olot. A=Neither has attack advantage, B=Opponent has both attack and defense advantage, C=Opponent has both attack and defense disadvantage, D=Both have

date	home		away		venue	pred.home	pred.away
2016-02-14	Chicago Magic PSG City B99	1	Barcelona NV Academy B99	0	2015 Vegas Mayors Showcase adidas-east	1.38	0.21
2016-02-14	Barcelona NV Academy B99	1	CCB Inter 2000B	0	2015 Vegas Mayors Showcase adidas-east	0.34	0.19
2016-02-13	Barcelona NV Academy B99	0	Milwaukee Kickers Academy B99	0	2015 Vegas Mayors Showcase adidas-east	1.18	0.96
2016-02-13	Rocky Mountain FC B99	0	Barcelona NV Academy B99	0	2015 Vegas Mayors Showcase adidas-east	0.41	1.18
2015–11–29	Southwest Elite B99	2	Barcelona NV Academy B99	1	2015 LV Thanksgiving Classic LVTC U16 Go	2.35	0.63
2015–11–28	Barcelona NV Academy B99	1	FC Golden State B99	3	2015 LV Thanksgiving Classic LVTC U16 Go	0.41	2.68
2015–11–28	Barcelona NV Academy B99	0	EC Real Monterey Bay Sharks B99	1	2015 LV Thanksgiving Classic LVTC U16 Go	1.01	1.07
2015–11–27	Sparta United 00 Premier B99	3	Barcelona NV Academy B99	1	2015 LV Thanksgiving Classic LVTC U16 Go	2.03	0.71
2015–11–27	South Los Angeles United Academy B99	3	Barcelona NV Academy B99	2	2015 LV Thanksgiving Classic LVTC U16 Go	1.94	0.34